


# MAHARASHTRA COLLEGE OF ARTS, SCIENCE AND COMMERCE

#### Alumni Feedback 2023-2024



Course relevance to job / occupation		
Excellent	12	—Average (21.05%)
Good	17	Artige (21.03%)
Average	8	Good (44,74%)————————————————————————————————————
Poor	1	
-		
TOTAL RESPONDANTS	38	Excellent (31.58%)

Curriculum motivated you for further studies		
YES	33	
NO	5	NO (13.16%)
	0	_null (0.00%)
	0	null (0.00%)
-		YES (86.84%)
TOTAL RESPONDANTS	38	

Value education (in terms of knowledge, concepts, skills, analytical abilities, and in broadening one's perspective)		
Excellent	15	Good (50.00%)—
Good	19	Average (7.89%)
Average	3	Poor (2.63%)
Poor	1	
-		
TOTAL RESPONDANTS	38	Excellent (39.47%)


Syllabus developed life skills		
YES	26	NO (5.26%)————————————————————————————————————
NO	2	Average (23.00%)
Average	9	Poor (2.63%)
Poor	1	
-		
TOTAL RESPONDANTS	38	YES (68.42%)—/


11/3/24, 11:17 AM PSSM



### MAHARASHTRA COLLEGE OF ARTS, SCIENCE AND COMMERCE

### Alumni Feedback 2023-2024





Use of Innovative teaching methods (Group discussion, field exercises, role play & others)		
Excellent	18	Good (39.47%)
Good	15	Average (10.53%)
Average	4	Poor (2.63%)
Poor	1	
-		
TOTAL RESPONDANTS	38	Excellent (47.37%)

Admission procedure of college		
Excellent	12	
Good	21	Good (55.26%)——Average (5.26%)
Average	2	Poor (7.89%)
Poor	3	
-		
TOTAL RESPONDANTS	38	Excellent (31.58%)

Sports/ cultural opportunities in college		
Excellent	12	Average (15.79%)
Good	18	
Average	6	Good (47.37%)——Poor (5.26%)
Poor	2	
-		
TOTAL RESPONDANTS	38	Excellent (31.58%)

11/3/24, 11:17 AM PSSM



# MAHARASHTRA COLLEGE OF ARTS, SCIENCE AND COMMERCE

### Alumni Feedback 2023-2024

Faculty members of the institute		
Excellent	22	Good (36.84%)
Good	14	
Average	1	Average (2.63%) —Poor (2.63%)
Poor	1	
-		
TOTAL RESPONDANTS	38	Excellent (57.89%)—

Overall rating of the institute		
Excellent	25	Good (28.95%)
Good	11	
Average	1	Average (2.63%) —Poor (2.63%)
Poor	1	
-		
TOTAL RESPONDANTS	38	Excellent (65.79%)—